## IHLP-2525CZ-06



Vishay Dale

### Low Profile, IHLP<sup>®</sup> Power Inductors -DC Resistance Tolerance 10 %



Manufactured under one or more of the following: **US Patents; 6,198,375/6,204,744/6,449,829/6,460,244.** Several foreign patents, and other patents pending.

STANDARD ELECTRICAL SPECIFICATIONS					
L <sub>0</sub> INDUCTANCE ± 20 % AT 100 kHz, 0.25 V, 0 A (μH)	DCR ± 10 % AT 25 °C (mΩ)	HEAT RATING CURRENT DC TYP. (A) <sup>(3)</sup>	SATURATION CURRENT DC TYP. (A) <sup>(4)</sup>		
0.10	1.30	32.5	60		
0.20	2.34	24	41		
0.33	3.20	20	30		
0.47	3.86	17.5	26		
0.68	5.20	15.5	25		
0.82	7.41	13	24		
1.0	8.44	11	22		
1.5	14.50	9	18		
2.2	17.73	8	14		
3.3	28.21	6	13.5		
4.7	37.11	5.5	10		
8.2	61.47	4	7.5		
10	97.71	3	7.0		

#### Notes

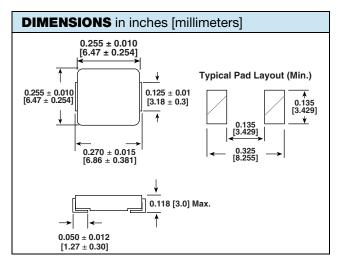
- <sup>(1)</sup> All test data is referenced to 25 °C ambient
- <sup>(2)</sup> Operating temperature range -55 °C to +125 °C
- <sup>(3)</sup> DC current (A) that will cause an approximate  $\Delta$ T of 40 °C
- <sup>(4)</sup> DC current (Å) that will cause  $L_0$  to drop approximately 20 %
- (5) The part temperature (ambient + temp. rise) should not exceed 125 °C under worst case operating conditions. Circuit design, component placement, PWB trace size and thickness, airflow and other cooling provisions all affect the part temperature. Part temperature should be verified in the end application.

### FEATURES

- Lowest height (3.0 mm) in this package footprint
- Shielded construction
- Frequency range up to 5.0 MHz
- Lowest DCR/µH, in this package size
- · Handles high transient current spikes without saturation
- Ultra low buzz noise, due to composite construction
- Material categorization: for definitions of compliance please see <u>www.vishay.com/doc?99912</u>

### **APPLICATIONS**

- Tolerance DCR for current sense applications
- · Improved current balance in phased power supplies
- Improved thermal management
- PDA / notebook / desktop / server and battery powered devices
- High current, low profile POL converters
- DC/DC converters in distributed power systems
- DC/DC converter for Field Programmable Gate Array (FPGA)



DESCRIPTION	N			
IHLP-2525CZ-06	1.0 µH	± 20 %	ER	e3
MODEL	INDUCTANCE VALUE	INDUCTANCE TO FRANCE	PACKAGE CODE	IEDEC <sup>®</sup> I FAD (Pb)-EBEE STANDABD

GLOBAL PART NUMBER					
I H L P 2	5 2 5 C	Z E R 1 R 0 M 0 6			
PRODUCT FAMILY	SIZE	PACKAGE INDUCTANCE TOL. SERIES			
Revision: 16-Jun-16	1	Document Number: 34167			



ROHS COMPLIANT

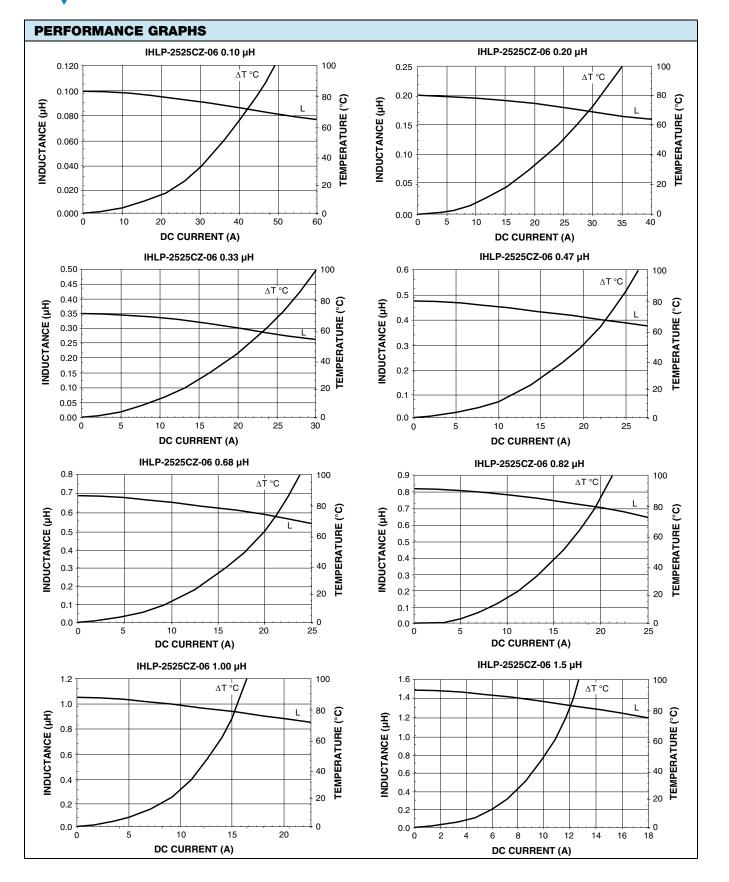
THIS DOCUMENT IS SUBJECT TO CHANGE WITHOUT NOTICE. THE PRODUCTS DESCRIBED HEREIN AND THIS DOCUMENT ARE SUBJECT TO SPECIFIC DISCLAIMERS, SET FORTH AT www.vishav.com/doc?91000

For technical questions, contact: magnetics@vishay.com

## IHLP-2525CZ-06



Vishay Dale



Revision: 16-Jun-16

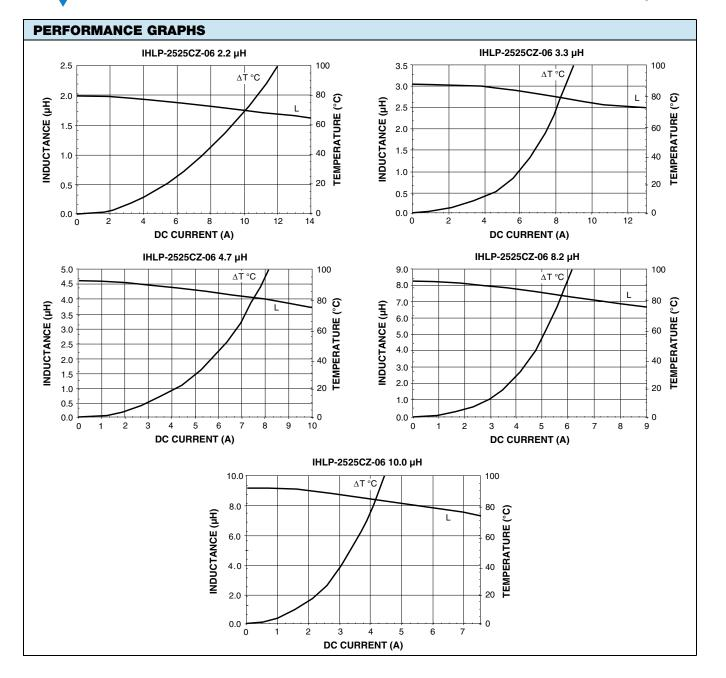
2 For technical questions, contact: <u>magnetics@vishay.com</u> Document Number: 34167

THIS DOCUMENT IS SUBJECT TO CHANGE WITHOUT NOTICE. THE PRODUCTS DESCRIBED HEREIN AND THIS DOCUMENT ARE SUBJECT TO SPECIFIC DISCLAIMERS, SET FORTH AT <u>www.vishay.com/doc?91000</u>

# IHLP-2525CZ-06



Vishay Dale





Vishay

### Disclaimer

ALL PRODUCT, PRODUCT SPECIFICATIONS AND DATA ARE SUBJECT TO CHANGE WITHOUT NOTICE TO IMPROVE RELIABILITY, FUNCTION OR DESIGN OR OTHERWISE.

Vishay Intertechnology, Inc., its affiliates, agents, and employees, and all persons acting on its or their behalf (collectively, "Vishay"), disclaim any and all liability for any errors, inaccuracies or incompleteness contained in any datasheet or in any other disclosure relating to any product.

Vishay makes no warranty, representation or guarantee regarding the suitability of the products for any particular purpose or the continuing production of any product. To the maximum extent permitted by applicable law, Vishay disclaims (i) any and all liability arising out of the application or use of any product, (ii) any and all liability, including without limitation special, consequential or incidental damages, and (iii) any and all implied warranties, including warranties of fitness for particular purpose, non-infringement and merchantability.

Statements regarding the suitability of products for certain types of applications are based on Vishay's knowledge of typical requirements that are often placed on Vishay products in generic applications. Such statements are not binding statements about the suitability of products for a particular application. It is the customer's responsibility to validate that a particular product with the properties described in the product specification is suitable for use in a particular application. Parameters provided in datasheets and / or specifications may vary in different applications and performance may vary over time. All operating parameters, including typical parameters, must be validated for each customer application by the customer's technical experts. Product specifications do not expand or otherwise modify Vishay's terms and conditions of purchase, including but not limited to the warranty expressed therein.

Except as expressly indicated in writing, Vishay products are not designed for use in medical, life-saving, or life-sustaining applications or for any other application in which the failure of the Vishay product could result in personal injury or death. Customers using or selling Vishay products not expressly indicated for use in such applications do so at their own risk. Please contact authorized Vishay personnel to obtain written terms and conditions regarding products designed for such applications.

No license, express or implied, by estoppel or otherwise, to any intellectual property rights is granted by this document or by any conduct of Vishay. Product names and markings noted herein may be trademarks of their respective owners.